



LARIAT<sup>TM</sup> SUPERCREW® 4x4. Smoked Quartz Metallic Tinted Clearcoat. Available Chrome Package. Available equipment. (Max. Payload 953 kg and Max. Towing 6,305 kg, when properly equipped with 5.5' box, available 3.5L EcoBoost® engine and available Max. Trailer Tow Package.) 1. Best-selling trucks for 44 years based on 1977-2020 CY total sales. 2. Max. towing of 6,350 kg available on SuperCab™ 8' box 4x2 and SuperCrew 4x2 configurations with the available 3.5L EcoBoost® engine and available Max. Trailer Tow Package (not shown). Max. towing varies based on cargo, vehicle configuration, accessories and number of passengers. 3. Max. payload of 1,508 kg on Regular Cab 8' box 4x2 with available 5.0L V8 engine and available Max. Trailer Tow and Heavy-Duty Payload Packages (not shown). Max. payload varies and is based on accessories and vehicle configuration. See label on door jamb for carrying capacity of a specific vehicle.

4. Max. horsepower and torque based on the available 3.5L EcoBoost engine. 5. Additional charge.

Horsepower, torque, payload and towing ratings are independent attributes and may not be achieved simultaneously. Vehicle imagery throughout this brochure may be computer-generated and may include available and aftermarket equipment.






KING RANCH® SUPERCREW 4x2. Agate Black/Stone Gray Metallic two-tone. Available Max. Trailer Tow Package. Available equipment. (Max. Payload 1,018 kg and Max. Towing 6,305 kg when properly equipped with 6.5' box, available 3.5L EcoBoost® engine, and available Max. Trailer Tow Package.) 1. Max. towing of 6,305 kg available on SuperCab™ 8' box 4x2 and SuperCrew 4x2 configurations with the available 3.5L EcoBoost engine and available Max. Trailer Tow Package (shown). Max. towing varies based on cargo, vehicle configuration, accessories and number of passengers.

King Ranch is a registered trademark of King Ranch, Inc.





# TOW LIKE A PRO.

CAMERAS, RADAR, SENSORS DRIVE TOWING TECH.

The F-150 pickup offers the available 360-Degree Camera to help make towing easier. Use the Rear View Camera with Dynamic Hitch Assist to hitch your trailer. Then tap into the available Tow Technology Package features: The Smart Trailer Tow Connector can warn you if trailer lights are out, and shows you trailer battery status. After initial setup, Pro Trailer Backup Assist™<sup>2</sup> simplifies truck steering to back up your trailer while new Trailer Reverse Guidance<sup>2</sup> camera views and screen graphics help you maneuver. So you'll be parked in no time.



**NEW TRAILER REVERSE GUIDANCE** Available feature provides camera views and graphics to help you back up and park a trailer.

						II	3:00		80°
n	Fla	at Bed			De	lete	Fue	i Econo	omy
Trailer Name Flat Bed				>	0		Avera	ge 22.	7 MPG
Trailer Type Conventional				>	0		2		
Trailer Trip				>	0	1	0-		
Trailer Brake Type Default (Electric/Surgiv	(None)			>	0				
Trailer Brake Effort				>	0				-
Trailer Brake Gain					0		OMPG	15	30
Pro Trailer Backup A	issist			>	0				
Audo Prove	ă (a)	far dr	Appril III		etings IN	feetin .	~	^	ø

SIMPLE TRAILER SETUP

A Quick Start Guide helps program trailers into available Pro Trailer Backup Assist.

**XLT SUPERCREW**® 4x4. Rapid Red Metallic Tinted Clearcoat.³ Available Chrome Package. Available equipment. 1. Driver-assist features are supplemental and do not replace the driver's attention, judgment and need to control the vehicle. It does not replace safe driving. See owner's manual for details and limitations. 2. Please consult your owner's manual or Pro Trailer Backup Assist Quick Start Guide for information on setting up your trailer. 3. Additional charge.






XL REGULAR CAB 4x2. Oxford White. Available Heavy-Duty Payload Package. Available equipment. (Max. Payload 1,508 kg and Max. Towing 5,897 kg when properly equipped with 8' box, available 5.0L V8 engine, and available Max. Trailer Tow and Heavy-Duty Payload Packages.) 1. Driver-assist features are supplemental and do not replace the driver's attention, judgment and need to control the vehicle. It does not replace safe driving. See owner's manual for details and limitations.





LARIAT<sup>TM</sup> SUPERCREW® 4x4. Agate Black Metallic. Available 20" wheels. Available equipment. Maximum horsepower and torque are independent attributes and may not be achieved simultaneously.





# WORK

Reciprocating Saw (780W)
Hammer Drill (550W)
Jigsaw (450W)
Sander (150W)

Simultaneous use total: 1,930W

# **RECREATION**

Sandwich Maker (760W)
Blender (600W)
Game Console (250W)
TV (150W)

Simultaneous use total: 1,760W

Available with these available engines: 3.5L EcoBoost® and 5.0L V8.

Maximum power available is limited to the combined total of all items in use!

# 2 O.w

Up to four available 120V/20A outlets.

# PRO POWER ONBOARD.

Available Pro Power Onboard offers usable power on demand.<sup>2</sup> The available 2.0kW<sup>2</sup> system lets you plug into 120V AC outlets in the cab and box, and use the dashboard touchscreen to track combined wattage used by connected devices. When the weekend rolls in, throw the ultimate tailgate party with a TV and portable fridge, and let the games begin.



1. Power may be limited in Drive Mode. Some electrical equipment requires higher startup power than the running rating and could exceed the power capacity of the system. See owner's manual for important operating instructions.

2. Maximum power draw not to exceed limits specified in the vehicle owner's manual. See owner's manual for important operating instructions.





# FORD CO-PILOT360 2.0

To help you avoid dangers you may not see coming, these available systems put serious technology to work for you.

STANDARD ON XLT, LARIAT,™ KING RANCH,® AND PLATINUM®; AVAILABLE ON XL

- AUTO HIGH-BEAM HEADLAMPS
- LANE-KEEPING SYSTEM
  - PRE-COLLISION ASSIST
- WITH AUTOMATIC EMERGENCY BRAKING
- REAR VIEW CAMERA WITH DYNAMIC HITCH ASSIST

- BLIS® (BLIND SPOT
- INFORMATION SYSTEM) WITH CROSS-TRAFFIC ALERT
- POST-COLLISION BRAKING
- REVERSE BRAKE ASSIST
- REVERSE SENSING SYSTEM

# FORD CO-PILOT360 ASSIST 2.0

Add this group to help your vehicle maintain distance behind traffic ahead, and come to your aid in certain situations.

STANDARD ON KING RANCH AND PLATINUM; AVAILABLE ON XLT AND LARIAT

- ADAPTIVE CRUISE CONTROL WITH STOP-AND-GO
  AND LANE CENTERING
- EVASIVE STEERING ASSIST
- INTERSECTION ASSIST
- VOICE-ACTIVATED NAVIGATION<sup>2</sup>

# FORD CO-PILOT360 ACTIVE 2.0 PREP PACKAGE<sup>3</sup>

Active Park Assist™ 2.0 help you find the right-size parking space, then helps you park. The Active Drive Assist™ Prep Kit³ readies your truck to allow hands-free driving in limited road and traffic conditions.

AVAILABLE ON LARIAT, KING RANCH AND PLATINUM

- ACTIVE PARK ASSIST 2.0
- ACTIVE DRIVE ASSIST PREP KIT<sup>3</sup>

LARIAT SUPERCREW® 4x4. Rapid Red Metallic Tinted Clearcoat. Available Sport Package. Available equipment. 1. Driver-assist features are supplemental and do not replace the driver's attention, judgment and need to control the vehicle. It does not replace safe driving. See owner's manual for details and limitations. 2. Availability varies by market. 3. Active Drive Assist is a hands-free highway driving feature. The Active Drive Assist Prep Kit contains the hardware required for this feature. Software for the feature will be available for purchase at a later date. Active Drive Assist functionality expected 3rd quarter 2021CY. Separate payment for feature software required to activate full functionality at that time. 4. Additional charge.





**PLATINUM® SUPERCREW® 4x4.** Carmelo Nirvana leather seating surfaces¹ with Black Miko® Suede cloth accents. Available B&O Unleashed Sound System. Available equipment. 1. Excluding vertical contrast microfiber suede strips and vinyl upper insert horseshoe strip.

BANG & OLUFSEN and B&O are registered trademarks of Bang & Olufsen Group. Miko is a registered trademark of Miko s.r.l.





# NEW SYNC® 4 CONNECTIVITY.

New SYNC 4<sup>1</sup> from Ford brings new levels of intelligence, conversational voice recognition and twice the computing power of SYNC 3 to help make available navigation,<sup>2</sup> music and connecting your vehicle to your smartphone faster and easier. Now, you can stay on top of your business on the road and navigating around traffic to deliver on time. SYNC 4 connectivity is seamless from home to truck to job site. It's like having an extra crew member in your truck.

# LARGER SCREEN

A large, available 12" touchscreen has split-screen capability where you can see 2 features at the same time. SYNC 4 allows you to access everything from online reviews to parking availability.

# WIRELESS PHONE CONNECTION

SYNC 4 is completely wireless. No USB is required to access its features, so you can live untethered.

# **FORD+ALEXA**

SYNC 4 allows you to use Alexa<sup>3</sup> technology. Whether you want to play music or turn on your house lights, the F-150 pickup lets you do it.

# DIGITAL OWNER'S MANUAL

Maximize your truck and its capability with your owner's manual right on your screen.

# **APPLE CARPLAY AND ANDROID AUTO**

Get wireless connectivity with both Apple CarPlay® and Android Auto™ compatibility, so you can access your smartphone apps without looking at your phone.

LARIAT<sup>TM</sup> SUPERCREW® 4x4. Black premium leather-trimmed seating. Available Sport Package. Available equipment. Don't drive while distracted. Use voice-operated systems when possible; don't use handheld devices while driving.

1. Some features may be locked out while the vehicle is in gear. Not all features are compatible with all phones. Functionality varies by market. 2. Availability varies by market. 3. Availability and functionality varies by market. Certain Alexa functionality is dependent on smart phone and home technology. 4. Requires phone with active data service and compatible software. SYNC 4 does not control 3rd-party products while in use. 3rd parties are solely responsible for their respective functionality.

Amazon, Alexa and all related logos are trademarks of Amazon.com, Inc. or its affiliates. Android Auto is a trademark of Google Inc. Apple CarPlay is a trademark of Apple Inc., registered in the U.S. and other countries.

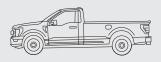




KING RANCH® SUPERCREW® 4x4. Norias/Mesa Antique Affect Del Rio leather seats with vinyl piping. Available equipment. 1. Qi wireless charging may not be compatible with all mobile phones. 2. Requires phone with active data service and compatible software. SYNC 4 does not control 3rd-party products while in use. 3rd parties are solely responsible for their respective functionality.







REGULAR CAB 6.5' Box<sup>1</sup> | 8' Box

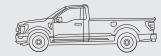
SUPERCAB™ 6.5' Box | 8' Box

**SUPERCREW**<sup>®</sup> 5.5' Box | 6.5' Box



FRONT 40/20/40 SPLIT BENCH SEAT Standard

FRONT BUCKET SEATS WITH CENTER CONSOLE Available



REGULAR CAB 6.5' Box<sup>1</sup> | 8' Box

SUPERCAB 6.5' Box | 8' Box

**SUPERCREW** 5.5' Box | 6.5' Box



FRONT 40/20/40 SPLIT BENCH SEAT Standard

FRONT BUCKET SEATS WITH CENTER CONSOLE Available

XLREGULAR CAB 4x4. Oxford White. / XLT SUPERCAB 4x4. Carbonized Gray Metallic. Available Chrome Package. Available equipment. 1. Availability varies by market.







SUPERCAB™ 6.5' Box | 8' Box

**SUPERCREW**<sup>®</sup> 5.5' Box | 6.5' Box



FRONT 40/20/40 SPLIT BENCH SEAT Standard

FRONT BUCKET SEATS WITH CENTER CONSOLE Available



**SUPERCREW** 5.5' Box | 6.5' Box



FRONT BUCKET SEATS WITH CENTER CONSOLE Standard

**LARIAT SUPERCREW 4x4.** Rapid Red Metallic Tinted Clearcoat<sup>2</sup> with available Stone Gray Metallic lower accent two-tone paint. Available equipment. / KING RANCH SUPERCREW 4x4. Kodiak Brown/Stone Gray Metallic two-tone. Available equipment. 1. Availablility varies by market. 2. Additional charge.







SUPERCREW® 5.5' Box | 6.5' Box



FRONT BUCKET SEATS WITH CENTER CONSOLE Standard



**PLATINUM SUPERCREW 4x4.** Smoked Quartz Metallic Tinted Clearcoat. Available equipment. / **SUPERCREW 4x4.** Carmelo Nirvana leather seating surfaces. Available equipment. 1. Availability varies by market. 2. Additional charge. 3. Excluding vertical contrast microfiber suede strips and vinyl upper insert horseshoe strip.



# STANDARD FEATURES **MECHANICAL & FUNCTIONAL** 4-pin trailer tow wiring with ball-mounting provisions in rear bumper 4-wheel vented disc brakes with Anti-Lock Brake System (ABS) and electronic brakeforce distribution (EBD) 87-liter fuel tank (Regular Cab/SuperCab™) 98-liter fuel tank (SuperCrew®) 160.000-km tune-up interval (under normal driving conditions with routine fluid and filter changes) Active air dam Class IV trailer hitch receiver with 4-pin/7-pin wiring harness and Smart Trailer Tow Connector Coil-over-shock double-wishbone front suspension with gas-pressurized shock absorbers Electronic parking brake Electronic power-assisted steering Fail-Safe Engine Cooling System Front stabilizer bar Spare wheel and tire with lock and rear underframe carrier Two-stage variable-rate leaf-spring rear suspension with staggered, outboard-mounted shock absorbers FORD CO-PILOT360™ TECHNOLOGY Auto Hold Autolamp (Automatic On/Off Headlamps) with Auto High Beams and Rainlamp Curve Control Hill Start Assist Lane-Keeping System Pre-Collision Assist with Automatic Emergency Braking (AEB) Rear View Camera with Dynamic Hitch Assist Trailer Sway Control CONNECTIVITY 12V powerpoint in instrument panel **EXTERIOR** Center high-mounted stop lamp (CHMSL) with cargo lamp Configurable daytime running lamps Easy Fuel® capless fuel filler Front license plate bracket Front tow hooks Pickup box with side rail and tailgate moldings, and 4 tie-down hooks Removable tailgate with lift assist, key lock, clamp pockets and 2 tie-down hooks/bottle openers Variable-intermittent windshield wipers with washers **SAFETY & SECURITY** AdvanceTrac™ with RSC® (Roll Stability Control™) Dual-stage driver and right-front passenger airbags, front-seat side airbags,

and Safety Canopy® System with side-curtain airbags¹ and rollover sensor Individual Tire Pressure Monitoring System (TPMS; excludes spare)

XL	ХГТ	LARIAT™	KING RANCH®	PLATINUM®	S: STANDARD O: OPTIONAL P: PACKAGED
s	S				ENGINES & TRANSMISSION  3.3L TI-VCT V6 engine <sup>2</sup> with Auto Start-Stop Technology and flex-fuel capability (not available with 157.2" or 164.1" WB)
S/0	S/0	S/0	S	S	<b>5.0L Ti-VCT V8 engine</b> <sup>2</sup> with Auto Start-Stop Technology and flex-fuel capability (standard on 4x4 with 157.2" or 164.1" WB; not available on 4x2 with 157.2" or 164.1" WB)
S/0	S/0	S/0	S/0	S/0	3.5L EcoBoost® V6 engine® with Auto Start-Stop Technology (standard on 4x2 with 157.2" or 164.1"; not available with 122.8" WB)
S	S	S	S	S	10-speed SelectShift® automatic transmission with Progressive Range Select and Selectable Drive Modes
					MECHANICAL & FUNCTIONAL
S	S	S	S	S	Rear-wheel drive (4x2)
0	0				Electronic shift-on-the-fly (ESOF) 4WD system (4x4)
_		0	0	0	2-speed automatic 4WD system (4x4)
0	0	0	S	S	Trailer brake controller <sup>3</sup>
_	0	0	0	0	Wheel-well liners, rear <sup>3</sup>
0	0	0	0	0	Skid plates for front differential, transfer case and fuel tank <sup>3</sup> (4x4)
0	0	0	0	0	136-liter extended-range fuel tank <sup>3</sup>
٠,	٠,				Rear Axles
	S/0	_			3.73 non-limited-slip³ (3.3L)
S	S	S			3.55 non-limited-slip <sup>3,4</sup> (3.3L)
S	S	S	S	S	3.15 non-limited-slip (4x2 with 5.0L)
S	S	S	S	S	3.31 non-limited-slip³ (3.5L EcoBoost and 4x4 5.0L)
, .	S/0	-	-	S/0	3.55 electronic locking <sup>3,4</sup> (3.3L and 3.5L EcoBoost)
-	S/0	Ľ.	l-	S/0	3.73 electronic locking <sup>3</sup>
0	0	0	0	0	3.31 electronic-locking <sup>3</sup> (5.0L and 3.5L EcoBoost)
					EXTERIOR
					Cab Steps
		0	S	S	6" Stone Gray angular step bars
0	0	U	r	3	Power-deployable extended-length running boards³ (SuperCrew)
U	0				Black platform running boards³ 5" chrome angular step bars³ (SuperCab/SuperCrew)
	U	0			6" chrome angular step bars <sup>3</sup> (Supercary Supercrew)
	0	0			Extended-length 6" Dark Gray angular step bars <sup>3</sup> (requires Sport Package)
	0	0	0		Extended-length 6" chrome angular step bars³ (SuperCab/SuperCrew)
					Lighting
S	S				Halogen headlamps and taillamps
0	S				Halogen fog lamps <sup>3</sup>
-	Р	S			LED reflector headlamps, and LED fog lamps with cornering lamps
		S	S	S	LED taillamps
	0	S	S	S	LED cargo box lighting with Zone Lighting <sup>3</sup>

XL
XLT
LARIAT
KING RANCH
PLATINUM

Manual-folding sideview with manual glass

Manual-folding sideview with power, heated glass

indicators: and auto-dimming rearview mirror<sup>3</sup>

0 0 Power Tailgate with tailgate step and tailgate work surface

Tailgate step with tailgate work surface3

integrated turn signal indicators3

Cargo Box & Tailgate

**0** 0 S S BoxLink<sup>™</sup> with 4 premium locking cleats

**0 0 0 0 0** Stowable loading ramps<sup>3</sup> (requires BoxLink)

P S S Remote tailgate release

0 0 0 0 Bedliner - Plastic drop-in<sup>3</sup>

0 0 0 0 Bedliner - Tough Bed® spray-in

Power-folding sideview with power, heated glass; memory; high-

Manual-folding sideview with power, heated glass; integrated

Manual-folding sideview with power, heated glass; high-intensity

Manual-folding/-telescoping trailer tow with power, heated glass; high-intensity LED security approach lamps; LED spotlights; and

heated glass; heated manual spotter mirrors; high-intensity LED security

approach lamps: LED spotlights: integrated turn signal indicators:

LED security approach lamps; LED spotlights; integrated turn signal

turn signal indicators; and auto-dimming rearview mirror3

**0 0 0** PowerScope® power-telescoping/-folding trailer tow with power,

driver's side auto-dimming feature; and chrome mirror caps<sup>3</sup>

intensity LED security approach lamps; LED spotlights; integrated turn signal indicators; and driver's side auto-dimming feature

S

Р S

0 0

0 0

0 0

0 0

SecuriLock® Passive Anti-Theft System SOS Post-Crash Alert System™ with cornering lamps 1. Always wear your safety belt and follow airbag warning label instructions. 2. Availability varies by market. 3. Restrictions may apply. See your dealer for details. 4. Not available on 3.3L with available Trailer Tow Package. 2021 FORD F-150® caribe.ford.com | centroamerica.ford.com



XLT XLT LARIAT™ KING RANCH® PLATINUM®	TANDARD <b>0:</b> OPTIONAL <b>P:</b> PACKAGED	XL	KLT	KING RANCH	PLATINUM		XL	XLT	KING RANCH	PLATINUM	
	NT SEATING	Р :	S			Remote Keyless Entry System		0	S	S	Ford Co-Pilot360 Assist 2.0:1 Adaptive Cruise Control with Stop-
S Cloth	40/20/40 split bench with folding armrest		P S	S	S	Intelligent Access with push-button start					and-Go and Lane Centering; Evasive Steering Assist; Intersection Assist; and Touchscreen Navigation System with pinch-to-zoom
	2-way manual seat adjust	0	S			Fixed rear window with defroster and privacy glass					capability <sup>2</sup> (includes Rain-Sensing Windshield Wipers and Forward
O Vinyl	40/20/40 split bench with folding armrest 2-way manual seat adjust	Р :	SS	S	S	Cruise control					Sensing System)
	, , , , , , , , , , , , , , , , , , , ,				_	Power door and tailgate locks with autolock		0			Touchscreen Navigation System with pinch-to-zoom capability <sup>1,2</sup>
through	bucket seats with 2-way manual seat adjust and flow- gh center console with 2 rear-facing powerpoints <sup>1</sup>				-	Power windows with one-touch-up/-down front windows					Adaptive Steering
(Supe	erCab™/SuperCrew®)				_	Flooring – Carpeted with front and rear carpeted floor mats <sup>1</sup>	0	0	0	0	Tow Technology Package:¹ Pro Trailer Backup Assist,™ Trailer Reverse Guidance, 360-Degree Camera, trailer brake controller,
O O Cloth	bucket seats with 2-way manual seat adjust, manual lumbar,				-	Accessory delay for power features					and Smart Trailer Tow Connector; also includes Trailer Coverage
(XL re	flow-through center console with 2 rear-facing powerpoints <sup>1</sup> equires STX® Package)				-	Auto-dimming rearview mirror					when equipped with BLIS
`	40/20/40 split bench with folding armrest with storage, 2-way manual					Dual-zone electronic automatic temperature control <sup>1</sup>		0	0	0	<b>360-Degree Camera Package:</b> 360-Degree Camera and Trailer Reverse Guidance
seat a	adjust and manual lumbar, and center under-seat lockable storage					12" LCD center stack touchscreen		١,	0 0		Ford Co-Pilot360 Active 2.0 Prep Package:¹.3 Active Drive Assist™
heate	ium leather-trimmed 40/20/40 split bench; 10-way power, ed and ventilated driver seat with memory; multi-adjustable				-	Power-adjustable pedals;¹ includes memory feature on LARIAT, KING RANCH, PLATINUM and LIMITED				ľ	Prep Kit³ and Active Park Assist™ 2.0
power	er, heated and ventilated passenger seat; folding armrest with ge; and center under-seat lockable storage				-	Power-sliding rear window with defroster and privacy glass <sup>1</sup>					SAFETY & SECURITY
	ium leather-trimmed bucket seats; 10-way power, heated and					(SuperCab/SuperCrew)					MyKey® technology to help encourage responsible driving  Perimeter alarm
ventila	ventilated driver seat with memory; multi-adjustable power, heated and		S	S	S	12" digital instrument cluster screen	Р		_	_	Remote Start System <sup>1,2</sup>
	lated right-front-passenger seat; and flow-through center console <sup>1</sup>		S	S	S	Ice Blue ambient lighting			_	_	SecuriCode® keyless entry keypad¹
S Del Ri	Rio leather bucket seats with vinyl piping; 10-way power, heated ventilated driver seat with memory; multi-adjustable power,		P	S	S	Heated steering wheel			_	_	Advanced Security Pack with inclination/intrusion sensors
heate	ed and ventilated passenger seat; and flow-through center console		P	S	S	Power-tilt/-telescoping steering column with memory		-	3	3	, ,
S Multio	contour bucket seats with Active Motion® and Nirvana leather	(	0 0	0	0	Twin-panel moonroof <sup>1</sup> (SuperCrew)					FUNCTIONAL PACKAGES
seatir	ting surfaces; 10-way power, heated and ventilated driver seat memory; multi-adjustable power, heated and ventilated	0	0 0	0	0	Floor liners <sup>1</sup> (SuperCab/SuperCrew)	0	0	ט	0	<b>Trailer Tow Package</b> <sup>1</sup> (required for towing up to 5,126 kg): Class IV trailer hitch receiver, 4-pin/7-pin wiring harness, Smart
	enger seat; and flow-through center console	0	0 0	0	0	Interior Work Surface <sup>1</sup>					Trailer Tow Connector, trailer brake controller, and trailer hookup
O S S Flow-	through center console with stowable shifter, media bin,					PRO POWER ONBOARD					lamp; also includes Pro Trailer Backup Assist on XLT, LARIAT, KING RANCH, PLATINUM and LIMITED
storag	ge, cupholders, and 2 rear-facing powerpoints <sup>1</sup>	0	0 0	0		2.0kW¹ (SuperCab/SuperCrew with 3.5L EcoBoost® or 5.0L)	0	0			Heavy-Duty Payload Package <sup>1</sup> (5.0L and 3.5L EcoBoost engines):
0 0 Max F	Recline Seats					CONNECTIVITY & ENTERTAINMENT					3.73 electronic-locking rear axle, 9.75" gearset, 136-liter fuel tank,
REAF	R SEATING			6 6 6 6		SYNC® 4 with AppLink® with App Catalog, Apple CarPlay® compatibility,					upgraded springs, and 18" Silver-painted aluminum wheels with LT265/70R18C OWL all-terrain tires
<b>S S</b> 60/40	O split flip-up seat with load floor tie-down hooks (SuperCab/SuperCrew)	3	3	3		Android Auto™ compatibility, and digital owner's manual	0	0	0		Snowplow Prep Package <sup>1</sup> (4x4; requires 5.0L V8 engine): snowplow
<b>S</b> 60/40	O split one-touch flip-up seat with underseat storage and load floor	S	SS		П	AM/FM stereo					mode with dash-mounted button to disable select features to
vinyl o	own hooks (premium leather-trimmed on SuperCrew, premium on SuperCab; SuperCrew includes folding armrest with olders)		0 0	S	S	400W AC power outlets in instrument panel, flow-through center console rear (if equipped), and cargo box¹ (SuperCab/SuperCrew)					maintain required electrical charge margins during plow operation; deletes standard active air dam; electronic shift-on-the-fly (ESOF) 4WD transfer case replaces standard 2-speed automatic 4WD
	tio leather 60/40 split one-touch flip-up seat with vinyl piping, folding	(	0 0	S	S	B&O Sound System with 8 speakers including subwoofer <sup>1</sup>					transfer case on LARIAT
armre	est with cupholders, underseat storage and load floor tie-down hooks			S	S	Wireless charging pad	0	0	0 0		CNG/Propane Gaseous Engine Prep Package <sup>1</sup> (requires 5.0L V8 engine): hardened engine intake valves and valve seats, and bi-fuel manifold
<b>S</b> 60/40	O split one-touch flip-up seat with Nirvana leather seating		0			B&O Unleashed Sound System with 18 speakers including subwoofer		0			-
	ices, folding armrest with cupholders, underseat storage and floor tie-down hooks					FORD CO-PILOT360™ TECHNOLOGY	0	0	ט	0	FX4 Off-Road Package¹ (4x4 only): includes electronic-locking rear axle; Rock Crawl drive mode; Hill Descent Control™; off-
	ed outboard seats¹ (SuperCrew)	0	SS	S		Ford Co-Pilot360 2.0:¹ Pre-Collision Assist with Automatic					road-tuned front shocks; front differential, transfer case and
	erseat fold-flat, lockable and partitionable storage <sup>1</sup> (SuperCrew)					Emergency Braking (AEB); BLIS® (Blind Spot Information System) with Trailer Coverage and Cross-Traffic Alert; Lane-Keeping System;					fuel tank skid plates; FX4 Off-Road box decals; and floor liners (floor liners not included with vinyl flooring; also includes water
INTE	RIOR					Auto High Beams; Rear View Camera with Dynamic Hitch Assist;	0	0	0	0	wading equipment for select markets)  Max. Trailer Tow Package¹ (required for towing up to 6,350 kg;
S S 4" LCI	D productivity screen in instrument cluster					Reverse Sensing System; Reverse Brake Assist; and Post- Collision Braking	0	0	0	1	requires 5.0L, 3.5L EcoBoost): 3.55 electronic-locking rear axle
	CD center stack touchscreen	0	SS	S	_	Reverse Sensing System <sup>1</sup>					(3.73 with Heavy-Duty Payload Package), Class IV trailer hitch
S S S Manu	ual-tilt/-telescoping steering column										receiver, 4-pin/7-pin wiring harness, Smart Trailer Tow Connector, trailer brake controller, 136-liter fuel tank, upgraded rear bumper,
	ing – Black vinyl <sup>1</sup>										and trailer hookup lamp; also includes Pro Trailer Backup Assist on
	·										XLT, LARIAT, KING RANCH and PLATINUM

1. Restrictions may apply. See your dealer for details. 2. Availability varies by market. 3. Active Drive Assist is a hands-free highway driving feature. The Active Drive Assist Prep Kit contains the hardware required for this feature. Software for the feature will be available for purchase at a later date. Active Drive Assist functionality expected 3rd-quarter 2021CY. Separate payment for feature software required to activate full functionality at that time.



#### ΧL

**Equipment Group 101A: XL Power Equipment Group** (see content below) + cruise control + Reverse Sensing System

**XL Power Equipment Group** (standard on SuperCrew®): power door and tailgate locks with autolock; Remote Keyless Entry System; power windows; manual-folding sideview mirrors with power, heated glass; Illuminated Entry System; MyKey®; and perimeter alarm

**XL Chrome Package:** 17" Silver-painted aluminum wheels, chrome bumpers, and halogen fog lamps

STX® Package¹ (SuperCab™/SuperCrew): 18" 6-spoke machined aluminum wheels with Magnetic-painted pockets and 265/60R18 BSW all-season (4x2) or 275/65R18 OWL all-season (4x4) tires; black honeycomb grille with body-color surround; body-color bumpers; halogen fog lamps; STX box decals (n/a with FX4 Off-Road Package); Black STX Sport cloth seats with manual driver and right-front-passenger lumbar, and front seat back map pockets; rear privacy glass; and rear-window defroster

## XLT

Equipment Group 301A: 8-way power driver seat + 8" LCD productivity screen in instrument cluster + auto-dimming rearview mirror + rear underseat storage (SuperCab/SuperCrew) + manual-folding sideview mirrors with power, heated glass and integrated turn signal indicators + SecuriCode® keyless entry keypad + dual-zone electronic automatic temperature control + leather-wrapped steering wheel

**Equipment Group 302A**<sup>2</sup> (SuperCab/SuperCrew): includes content of 301A + **XLT Chrome Package** (see content at right) + 12" LCD touchscreen in center stack + 10-way power, heated driver seat + multi-adjustable power, heated right-front-passenger seat + 400W AC power outlets in instrument panel, flow-through center console rear (if equipped) and cargo box¹ + Intelligent Access with push-button start + Remote Start System² + remote tailgate release + LED reflector headlamps + LED fog lamps with LED cornering lamps + high-intensity LED security approach lamps and LED spotlights on sideview mirrors + LED cargo box lighting with Zone Lighting

**XLT Chrome Package**<sup>1</sup> (SuperCab/SuperCrew): 18" chrome-like PVD aluminum wheels with 265/60R18 BSW all-season (4x2) or 275/65R18 OWL all-terrain (4x4; SuperCrew with diesel engine) tires; silver front skid plate elements; and chrome grille, front tow hooks, door and tailgate handles, 5" angular step bars and exhaust tip

**XLT Sport Package¹** (SuperCab/SuperCrew): 18" 6-spoke machined aluminum wheels with Gloss Black-painted pockets; Dark Gray grille, front skid plate elements, front fender badges, and 5" angular step bars; body-color bumpers, and door and tailgate handles; SPORT box decals (n/a with FX4 Off-Road Package); chrome exhaust tip; unique finish on instrument panel and door-trim accents; and XLT Black Sport cloth front bucket seats with flow-through center console and shifter

#### LARIAT™

**Equipment Group 501A:**<sup>2</sup> 400W AC power outlets in instrument panel, flow-through center console rear (if equipped), and cargo box<sup>1</sup> + B&O Sound System with 8 speakers including subwoofer

Equipment Group 502A:<sup>1,2</sup> includes content of 501A + LARIAT Chrome Package (see content below) + Ford Co-Pilot360 Assist 2.0 (see content on the previous page) + front bucket seats with flow-through center console and floor shifter + power-tilt/-telescoping steering column with memory + heated steering wheel + heated rear outboard seats (SuperCrew) + LED projector headlamps with dynamic bending + Rain-Sensing Windshield Wipers + power-folding sideview mirrors with power, heated glass, memory, integrated turn signal indicators, high-intensity LED security approach lamps, and driver's side auto-dimming feature

**LARIAT Chrome Package:** 18" chrome-like PVD aluminum wheels; chrome grille with silver accents; and chrome front tow hooks, front skid plate elements, sideview mirror caps, door and tailgate handles, 6" angular step bars, and exhaust tip

**LARIAT Sport Package:** 18" 6-spoke machined aluminum wheels with Gloss Blackpainted pockets; Dark Gray grille, front skid plate elements, fender badges and 6" angular step bars; body-color bumpers; SPORT box decals (n/a with FX4 Off-Road Package); chrome exhaust tip; unique finish on instrument panel, media bin lid and door-trim accents; and front bucket seats with flow-through center console and floor shifter

#### KING RANCH®

**Equipment Group 601A:** 20" machined aluminum wheels with Light Caribou-painted pockets + 275/60R20 BSW all-season or 275/60R20 OWL all-terrain tires + Power Tailgate with tailgate step and tailgate work surface + power-deployable extended-length running boards + multicontour front bucket seats with Active Motion® + B&O Sound System Unleashed with 18 speakers including subwoofer

**KING RANCH Chrome Package:** <sup>1</sup> 20" chrome-like PVD aluminum wheels with 275/60R20 BSW all-season or 275/60R20 OWL all-terrain tires; chrome bumpers, front tow hooks (4x4), front skid plate elements, sideview mirror caps, and door and tailgate handles; bright beltline moldings; and satin-aluminum tailgate appliqué

KING RANCH Monochromatic Paint Package: includes monochromatic paint (requires KING RANCH Chrome Package)

#### **PLATINUM®**

Equipment Group 701A: B&O Unleashed Sound System with 18 speakers including subwoofer + Ford Co-Pilot360 Active 2.0 Prep Package<sup>2</sup> (see content on the previous page) + Power Tailgate with tailgate step and tailgate work surface + Tow Technology Package (see content on the previous page) + 360-Degree Camera Package (see content on the previous page)

## **ADDITIONAL FEATURES & TECHNOLOGY**










1. Restrictions may apply. See your dealer for details. 2. Availability varies by market. 3. Active Drive Assist is a hands-free highway driving feature. The Active Drive Assist Prep Kit contains the hardware required for this feature. Software for the feature will be available for purchase at a later date. Active Drive Assist functionality expected 3rd-quarter 2021CY. Separate payment for feature software required to activate full functionality at that time.





ХL	XLT	LARIAT™	KING RANCH	<b>PLATINUM®</b>	S: STANDARD O: OPTIONAL P: PACKAGED					
					WHEELS					
S					A. 17" Silver Steel					
P	S				B. 17" Silver-Painted Aluminum (included in XL Chrome Package)					
P	0				<b>C.</b> 18" Silver-Painted Aluminum¹ (included in Heavy-Duty Payload Package)					
P					D. 18" 6-Spoke Machined Aluminum with Magnetic-Painted Pockets (included in STX® Package)					
		S			E. 18" Machined Aluminum with Magnetic-Painted Pockets					
	P	P			F. 18" 6-Spoke Machined Aluminum with Gloss Black-Painted Pockets (included in Sport Package)					
	P	P			<b>G.</b> 18" Chrome-Like PVD Aluminum (included in Chrome Package)					
			S		H. 18" Machined Aluminum with Magnetic-Painted Pockets					
0					<ol> <li>20" 6-Spoke Machined Aluminum with Magnetic-Painted Pockets (requires STX Package)</li> </ol>					
	0	0			J. 20" 6-Spoke Dark Alloy-Painted Aluminum (requires Sport Package)					
	0	0			K. 20" Chrome-Like PVD Aluminum (requires Chrome Package)					
			P		L. 20" Chrome-Like PVD Aluminum (included in Chrome Package)					
			0		M. 20" Machined Aluminum with Light Caribou-Painted Pockets <sup>1</sup>					
				S	N. 20" Polished Aluminum					
					TIRES					
S	S				245/70R17 BSW all-season (4x2)					
S	S				265/70R17 OWL all-terrain (4x4, and SuperCrew® 157" WB 4x2 with 3.0L)					
0	0				LT265/70R17C BSW all-terrain¹ (4x4; requires FX4 Off-Road Package)					
P	0	0			LT265/70R18C OWL all-terrain <sup>1</sup> (4x4; requires FX4 Off-Road Package; included in Heavy-Duty Payload Package)					
P	S/0	S	S		265/60R18 BSW all-season <sup>1</sup> (4x2)					
P	S/0	S	S		275/65R18 OWL all-terrain¹ (4x4)					
0	0	0	0	S	275/60R20 BSW all-season <sup>1,2</sup> (4x2)					
0	0	0			275/60R20 BSW all-terrain <sup>1</sup> (4x4)					
	0	0	0	S	275/60R20 OWL all-terrain <sup>1,2</sup>					





Colors are representative only. See your dealer for actual paint/trim options. 1. KING RANCH requires Chrome Package. 2. Lariat requires Chrome Package. 3. Additional charge. 4. Not available with King Ranch Chrome Package. 5. Carbonized Gray Two-Tone is optional on XLT. 6. Stone Gray Two-Tone is optional on LARIAT. 7. Stone Gray Two-Tone is standard on King Ranch.



	Axle	GCWR	Regular 122" WI		141" WB		SuperCal 145" WB		164" WB		SuperCro 145" WB		157" WB	
Engine	Ratio	(kg)	4x2	4x4	4x2	4x4	4x2	4x4	4x2	4x4	4x2	4x4	4x2	4x4
3.3L V6	3.55	4,264	2,268											
		4,309			2,268									
		4,400		2,313			2,268							
		4,491									2,313			
	3.73	5,715	3,720											
		5,761			3,720									
		5,806		3,720										
		5,851				3,720	3,720							
		5,897									3,720			
		5,942						3,674						
		6,033										3,720		
5.0L V8 FFV	3.15	5,897	3,765											
		6,713			4,491		4,445		4,355		4,400		4,355	
	3.31	5,897	3,765											
		5,988		3,720										
		6,713			4,491	4,400	4,445	4,309	4,355	4,264	4,400	4,264	4,355	4,218
	3.73	6,260	4,128											
		6,623		4,355										
		6,940			4,717									
		7,031					4,763							
		7,076				4,763			4,717		4,763		4,717	
		7,167						4,763		4,717		4,717		4,672
		7,983						5,579 <sup>1</sup>						
		8,074					5,806 <sup>1</sup>							
		8,119			5,8971	5,8061								
		8,165			5,8972									
		8,210									5,851 <sup>1</sup>			
		8,256							5,8971				5,897 <sup>1</sup>	
		8,301				5,8972			5,8972					
		8,346								5,8971		5,8971	5,8972	5,851
		8,392								5,8972				
		8,437												5,897
3.5L EcoBoost®	3.31	7,303			5,080									
		7,348					4,990							
		7,439				5,080								
		7,484						5,035	5,080		5,080			
		7,530											5,126	
		7,620								5,080		5,126		5,080
	3.55	7,303			5,080									
		7,348					4,990							
		7,439				5,080								
		7,484						5,035	5,080		5,080			
		7,530											5,126	
		7,620								5,080		5,126		5,080
		7,938					5,579 <sup>1</sup>							
		8,029						5,579 <sup>1</sup>						
		8,119			5,897 <sup>1</sup>	5,761 <sup>1</sup>								
		8,754									6,350 <sup>1</sup>			
		8,800							6,350 <sup>1</sup>	6,260¹		6,305¹	6,350 <sup>1</sup>	6,260
	3.73	8,346			6,033 <sup>2</sup>	5,9422								
		8,800							6,350 <sup>2</sup>	6,260 <sup>2</sup>			6,350 <sup>2</sup>	
		8,845												6,260

		Regular	Cab	SuperC	ab	SuperCrew		
Engine	Max. GVWR (kg)	122" WB	141" WB	145" WB	164" WB	145" WB	157" WB	
3.3L V6 4x2	2,726	900						
	2,767		896					
	2,835			864		810		
3.3L V6 4x4	2,744	805						
	2,869		889					
	2,935					801		
	2,939			853				
5.0L V8 FFV 4x2	2,812	862						
	3,062		1,066					
	3,084					968		
	3,130			1,064				
	3,153						1,014	
	3,175				1,055			
	3,198					1,059 <sup>1</sup>		
	3,561		1,508 <sup>2</sup>		1,365 <sup>2</sup>		1,3152	
5.0L V8 FFV 4x4	2,903	832						
	3,153		1,043					
	3,198			1,016		968		
	3,243				1,000		968	
	3,561		1,383 <sup>2</sup>		1,254 <sup>2</sup>		1,2022	
3.5L EcoBoost 4x2	3,062					930		
	3,130			1,039				
	3,175						1,018	
	3,198		1,188		1,036	1,0431		
	3,561		1,4742		1,3522		1,3062	
3.5L EcoBoost 4x4	3,198		1,070	993	i i	953	i i	
	3,243				964		978	
	3,561		1,3772		1.243 <sup>2</sup>		1.198 <sup>2</sup>	

# WB = Wheelbase

1. Requires Max. Trailer Tow Package. 2. Requires Max. Trailer Tow and Heavy-Duty Payload Packages. Payload and towing ratings are independent attributes and may not be achieved simultaneously.

Payload Notes: Maximum capabilities shown are for properly equipped vehicles with required equipment and a 68-kg driver. Weight of additional options, equipment, passengers and cargo must be deducted from this weight. For additional information, see your Ford Dealer.

Towing Notes: Maximum loaded trailer weights shown. Do not exceed trailer weight of 2,268 kg when towing with bumper only. The combined weight of the towing vehicle (including options, hitch, passengers and cargo) and the loaded trailer must not exceed the GCWR (Gross Combination Weight Rating). Trailer tongue load weight should be 10-15% of total loaded trailer weight. Make sure that the vehicle payload (reduced by option weight) will accommodate trailer tongue load weight and the weight of passengers and cargo added to the towing vehicle. The addition of trailer tongue load weight, and the weight of passengers and cargo, cannot cause vehicle weights to exceed the rear GAWR (Gross Axle Weight Rating) or GVWR (Gross Vehicle Weight Rating). These ratings can be found on the vehicle's Safety Compliance Certification Label. See the RV and Trailer Towing Guide for requirements, restrictions and 5th-wheel towing.



## DIMENSIONS

Exterior (mm)	Regular Cab 4x2/4x4	SuperCab™ 4x2/4x4	SuperCrew® 4x2/4x4
Height (max.)			
5.5' box			1,920/1,962
6.5' box	1,921/1,957	1,917/1,960	1,925/1,970
8' box	1,911/1,955	1,919/1,959	
Width			
Excluding mirrors	2,030	2,030	2,030
Including standard mirrors	2,430	2,430	2,430
Including trailer tow mirrors	2,689	2,689	2,689
Standard mirrors folded	2,123	2,123	2,123
Trailer tow mirrors folded	2,166	2,166	2,166
Length			
5.5' box			5,884
6.5' box	5,310	5,884	6,184
8' box	5,784	6,358	
Wheelbase			
5.5' box			3,694
6.5' box	3,120	3,694	3,994
8' box	3,594	4,168	
Ground clearance (min.)			
5.5' box			217/238
6.5' box	221/239	215/239	207/223
8' box	212/240	208/222	,
Cargo Box (mm)	5.5' Box	6.5' Box	8' Box
Volume (liters)	1,495	1,765	2,191
Inside height	543	543	543
Length at floor	1,705	2,005	2,479
Width at wheelhouse	1,297	1,297	1,297
Max. width at floor	1,656	1,656	1,656

	Regular Cab	SuperCab	SuperCrew
Interior (mm)	Front	Front/Rear	Front/Rear
Head room	1,037	1,037/1,023	1,037/1,026
Leg room (max.)	1,115	1,115/851	1,115/1,108
Hip room	1,588	1,588/1,590	1,588/1,590
Shoulder room	1,695	1,695/1,679	1,695/1,677
Capacities (liters)			
Total passenger volume	1,832	3,294	3,736
Rear passenger volume		1,462	1,904
Max. cargo volume behind front seats	250	866	1,441



©2021 Ford Motor Company



XLT SuperCrew® 4x4 in Iconic Silver Metallic accessorized with a chrome exhaust tip, premium flat splash guards with stainless steel inserts, step bars, stowable load ramps, spray-in bedliner,¹ hard-folding tonneau cover,² side window deflectors,² fender flares,² rear wheel-well liners, trailer tow mirrors and hood deflector



Hood scoop<sup>2</sup> Pet seat cover<sup>2</sup> Kayak carrier<sup>2</sup> Floor liners

Ford Genuine Parts & Service. Keep your vehicle in optimum operating condition with scheduled maintenance service. Ford and Lincoln Dealership technicians know your vehicle inside and out. They are continuously trained by Ford Motor Company and the parts they use are specifically designed for your vehicle. See your dealer for limited warranty information on Ford Original Accessories. Ford Licensed Accessories (FLA) are warranted by the accessory manufacturer's warranty. FLA are designed and developed by the accessory manufacturer and have not been designed or tested to Ford Motor Company engineering requirements. Contact your Ford Dealer for details and/or a copy of all limited warranties.

## 1. Factory option. See your dealer for details. 2. Ford Licensed Accessory.

Ford and Oval Device, Active Motion, Active Drive Assist, Active Park Assist, AdvanceTrac, Antimatter, AppLink, BLIS, BoxLink, Built Ford Tough, Easy Fuel, EcoBoost, F-150, Ford Co-Pilot360, FordPass, FX4, Hill Descent Control, LARIAT, MyKey, PLATINUM, PowerScope, Pro Power Onboard, Pro Trailer Backup Assist, Roll Stability Control, RSC, Safety Canopy, SecuriCode, SecuriLock, SelectShift, SOS Post-Crash Alert System, STX, SuperCab, SuperCrew, SYNC, Tough Bed and related marks are trademarks of Ford Motor Company.

Comparisons based on competitive models (class is Full-Size Pickups under 3,856 kg GVWR), publicly available information and Ford certification data at time of release. Vehicles may be shown with optional equipment. Features may be offered only in combination with other options or subject to additional ordering requirements/limitations. Dimensions shown may vary due to optional features and/or production variability. Information is provided on an "as is" basis and could include technical, typographical or other errors. Ford makes no warranties, representations, or guarantees of any kind, express or implied, including but not limited to, accuracy, currency, or completeness, the operation of the information, materials, content, availability, and products. Ford reserves the right to change product specifications, pricing and equipment at any time without incurring obligations. Your Ford Dealer is the best source of the most up-to-date information on Ford vehicles.

